Link your SGX-CA600 to Strava

When linking your SGX-CA600 to Strava you can authorize the following functions.



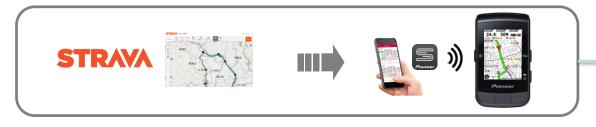
Transfer ride log data uploaded to Cyclo-Sphere to Strava.





USE CYCLO-SPHERE ANALYSIS APP

Transfer Routes created in Strava to the SGX-CA600.



Transfer Starred Strava Segments to the SGX-CA600.





USE CYCLO-SPHERE
CONTROL APP



Cyclo-Sphere Apps



Cyclo-Sphere







- Ride log data history
- Ride Analysis
- Ride statistics analysis
- Ride data comparisons
- Upload ride data to Cyclo-Sphere
- Authorize transfer of ride log data to Strava.





- Display settings
- Course settings
- Rider settings
- PM Calibration
- Authorize transfer of Strava Routes and Starred Segments to the CA600.











Cyclo-Sphere Analysis App





User Profile

Display Preferences

Private Location

Account Management

Web Link

Cancel Link

(David)

Automatically transfer ride log data to STRAVA™ after uploading

* Check here to automatically transfer log data to STRAVA™ after uploading it to Cyclo-Sphere.

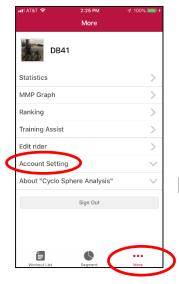
□ Log files transferred to STRAVA™ will be made public on STRAVA™

Transfer ride log data uploaded to Cyclo-Sphere to Strava.

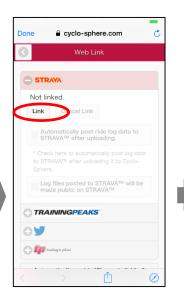
You can also set up a web link through the Cyclo-Sphere web site for PC and mobile.



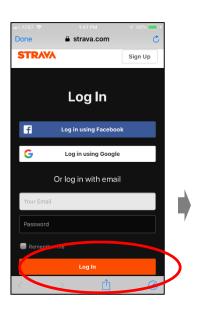
Cyclo-Sphere Analysis



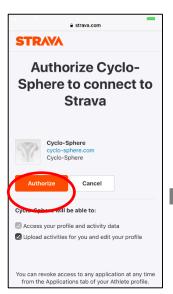
More / Account Setting / Web Link



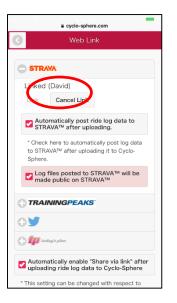
"Link"



Login



"Authorize"



Completed



Cyclo-Sphere Control App



Transfer Strava Routes to the SGX-CA600.

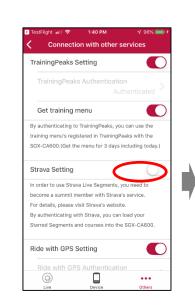




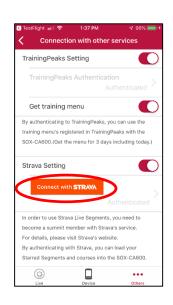
Transfer Strava **Segments** to the SGX-CA600.



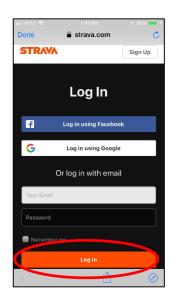
Cyclo-Sphere Control



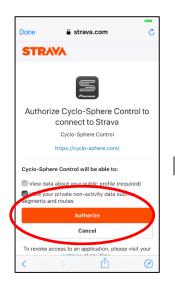
Other Services/ Strava Setting / On



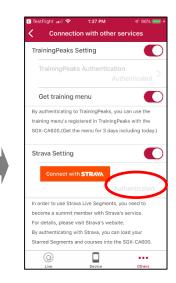
Click "Strava"



Login



"Authorize"



"Authenticated"

